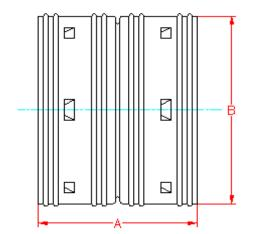
## EXTERNAL SNAP COUPLER

PART #	PIPE SIZE	А	В
0312AA	<b>3 in</b> (75 mm)	<b>4.0 in</b> (102 mm)	4.0 in (102 mm)
0412AA*	<b>4 in</b> (100 mm)	<b>4.3 in</b> (108 mm)	5.1 in (130 mm)
0512AA	<b>5 in</b> (125 mm)	<b>4.4 in</b> (111 mm)	6.3 in (159 mm)
0612AA	<b>6 in</b> (150 mm)	<b>5.6 in</b> (143 mm)	7.4 in (187 mm)
0812AA	<b>8 in</b> (200 mm)	6.0 in (152 mm)	<b>10.0 in</b> (254 mm)
1012AA	<b>10 in</b> (250 mm)	10.3 in (260 mm)	12.5 in (318 mm)

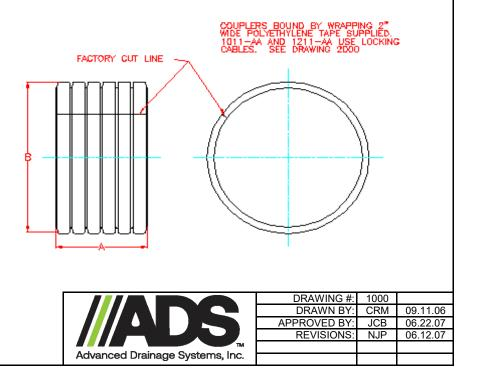


## SINGLE WALL SPLIT COUPLER

PART #	PIPE SIZE	А	В
0311AA	<b>3 in</b> (75 mm)	3.0 in (76 mm)	<b>4.0 in</b> (102 mm)
0411AA	<b>4 in</b> (100 mm)	<b>3.8 in</b> (95 mm)	<b>5.1 in</b> (130 mm)
0511AA	<b>5 in</b> (125 mm)	4.0 in (102 mm)	<b>6.3 in</b> (159 mm)
0611AA	<b>6 in</b> (150 mm)	<b>4.0 in</b> (102 mm)	<b>7.4 in</b> (187 mm)
0811AA*	8 in	6.0 in	10.0 in
0011/01	(200 mm)	(152 mm)	(254 mm)
1011AA*	(200 mm) <b>10 in</b> (150 mm)	(152 mm) 5.5 in (140 mm)	(254 mm) 12.5 in (318 mm)

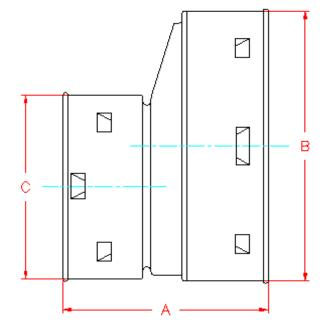
\* DENOTES PARTS THAT CAN ALSO BE USED ON DUAL WALL PIPE

NOTE: ALL DIMENSIONS ARE NOMINAL



## SINGLE WALL SNAP REDUCING COUPLER

PART #	PIPE SIZE	А	В	С
0314AA	<b>4 x 3 in</b>	<b>4.6 in</b>	5.1 in	4.0 in
	(100 x 75 mm)	(118 mm)	(130 mm)	(102 mm)
0514AA	5 x 4 in	5.0 in	6.3 in	5.1 in
	(125 x 100 mm)	(127 mm)	(159 mm)	(130 mm)
0614AA	6 x 4 in	5.8 in	<b>7.4 in</b>	5.1 in
	(150 x 100 mm)	(146 mm)	(187 mm)	(130 mm)
0516AA	6 x 5 in	5.8 in	7.4 in	6.3 in
	(150 x 125 mm)	(147 mm)	(187 mm)	(159 mm)
0516AA 0816AA	• • • • • • • • • • • • • • • • • • • •	5.8 in		
	(150 x 125 mm) 8 x 6 in	5.8 in (147 mm) 5.8 in	(187 mm) 10.0 in	(159 mm) 7.4 in

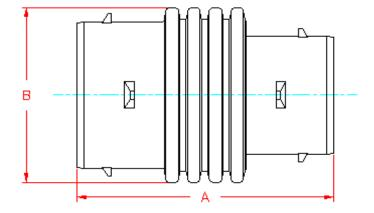


	DRAWING #:	1005	
	DRAWN BY:	CRM	09.11.06
	APPROVED BY:	JCB	06.22.07
	REVISIONS:	NJP	06.12.07
Advanced Drainage Systems, Inc.			

NOTE: ALL DIMENSIONS ARE NOMINAL

#### INTERNAL REDUCING COUPLER

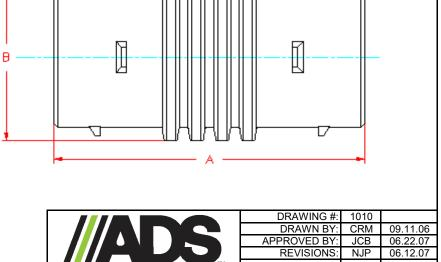
PART #	PIPE SIZE	А	В
0425AA	<b>5 x 4 in</b>	8.8 in	<b>5.9 in</b>
	(125 x 100 mm)	(222 mm)	(149 mm)
0526AA	6 x 5 in	8.8 in	7.0 in
	(150 x 125 mm)	(222 mm)	(178 mm)



### INTERNAL COUPLER

Л

PART #	PIPE SIZE	А	В
0315AA	<b>3 in</b>	6.0 in	3.5 in
	(75 mm)	(152 mm)	(89 mm)
0415AA	4 in	8.3 in	4.8 in
	(100 mm)	(210 mm)	(121 mm)
0417AA	<b>4 in</b>	6.1 in	4.8 in
	(100 mm)	(156 mm)	(121 mm)
0515AA	<b>5 in</b>	8.3 in	5.9 in
	(125 mm)	(210 mm)	(149 mm)
0615AA	<b>6 in</b>	8.3 in	7.0 in
	(150 mm)	(210 mm)	(178 mm)
0815AA	<b>8 in</b>	11.5 in	9.1 in
	(200 mm)	(292 mm)	(232 mm)
1015AA	<b>10 in</b>	<b>12.0 in</b>	9.0 in
	(250 mm)	(305 mm)	(229 mm)



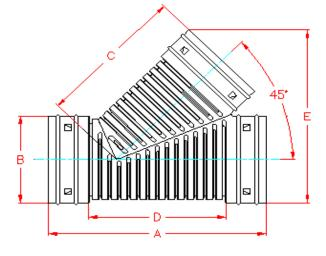
Advanced Drainage Systems, Inc.

NOTE: ALL DIMENSIONS ARE NOMINAL

				90° SNA	P ELBOW
PART #	PIPE SIZE	А	В	С	
0390AA	<b>3 in</b> (75 mm)	<b>7.4 in</b> (187 mm)	<b>4.0 in</b> (102 mm)	<b>5.4 in</b> (137 mm)	
0490AA	<b>4 in</b> (100 mm)	7.9 in (200 mm)	<b>5.1 in</b> (130 mm)	<b>5.3 in</b> (133 mm)	
	•	•	•		
					≖B∎
				45° SNA	P ELBOW
					C
<b></b>	T	1	r	r	
PART #	PIPE SIZE	A	В	С	
0445AA	<b>4 in</b> (100 mm)	<b>7.5 in</b> (191 mm)	<b>5.1 in</b> (130 mm)	<b>3.8 in</b> (95 mm)	
					l⊷B•I
NOTE: ALL DIMEN	SIONS ARE NOMINAL				DRAWING #: 1015   DRAWN BY: CRM 09.11.06   APPROVED BY: JCB 06.25.07   REVISIONS: NJP 06.12.07
© 2023 Advanced	Drainage Systems, Inc.				Advanced Drainage Systems, Inc.

## SINGLE WALL WYE

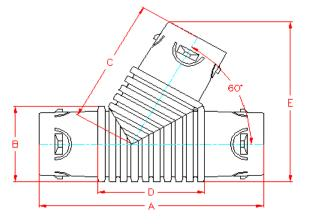
PART #	PIPE SIZE	А	В	С	D	Е
0322AA	3 in	10.5 in	4.0 in	7.0 in	6.4 in	8.4 in
	(75 mm)	(267 mm)	(102 mm)	(178 mm)	(162 mm)	(213 mm)
0422AA	4 in	11.6 in	5.1 in	7.6 in	7.3 in	9.8 in
0422AA	(100 mm)	(295 mm)	(130 mm)	(194 mm)	(184 mm)	(248 mm)
052244	5 in	13.6 in	6.3 in	9.3 in	8.8 in	11.9 in
0522AA	<b>5 in</b> (125 mm)	13.6 in (346 mm)	6.3 in (159 mm)	9.3 in (235 mm)	8.8 in (222 mm)	11.9 in (302 mm)
						-
0522AA 0622AA	(125 mm)	(346 mm)	(159 mm)	(235 mm)	(222 mm)	(302 mm)
	(125 mm) 6 in	(346 mm) 16.0 in	(159 mm) 7.4 in	(235 mm) 11.1 in	(222 mm) 11.4 in	(302 mm) 14.1 in





NOTE: ALL DIMENSIONS ARE NOMINAL

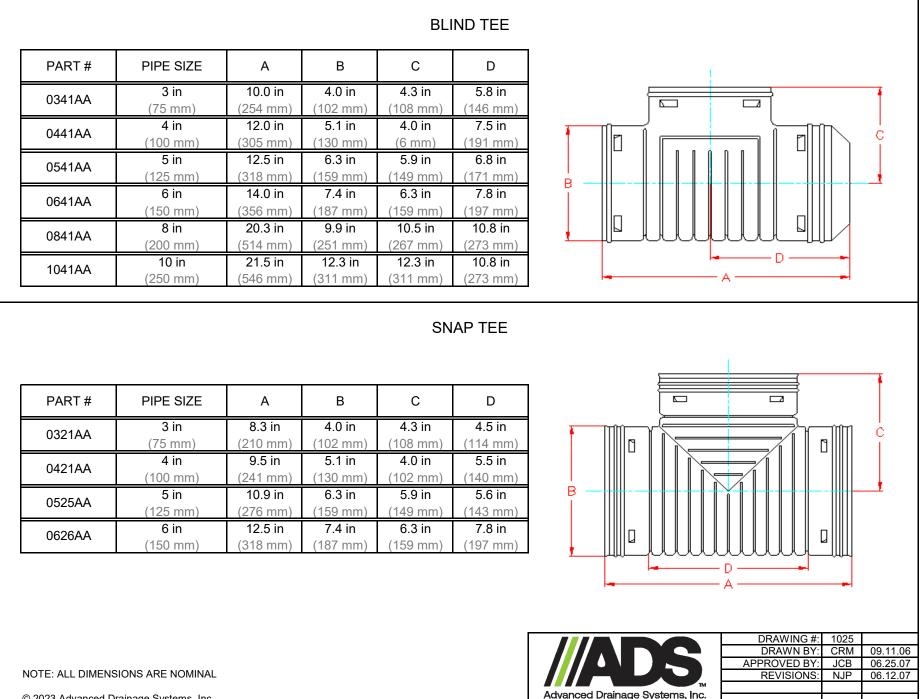
## SINGLE WALL INTERNAL WYE

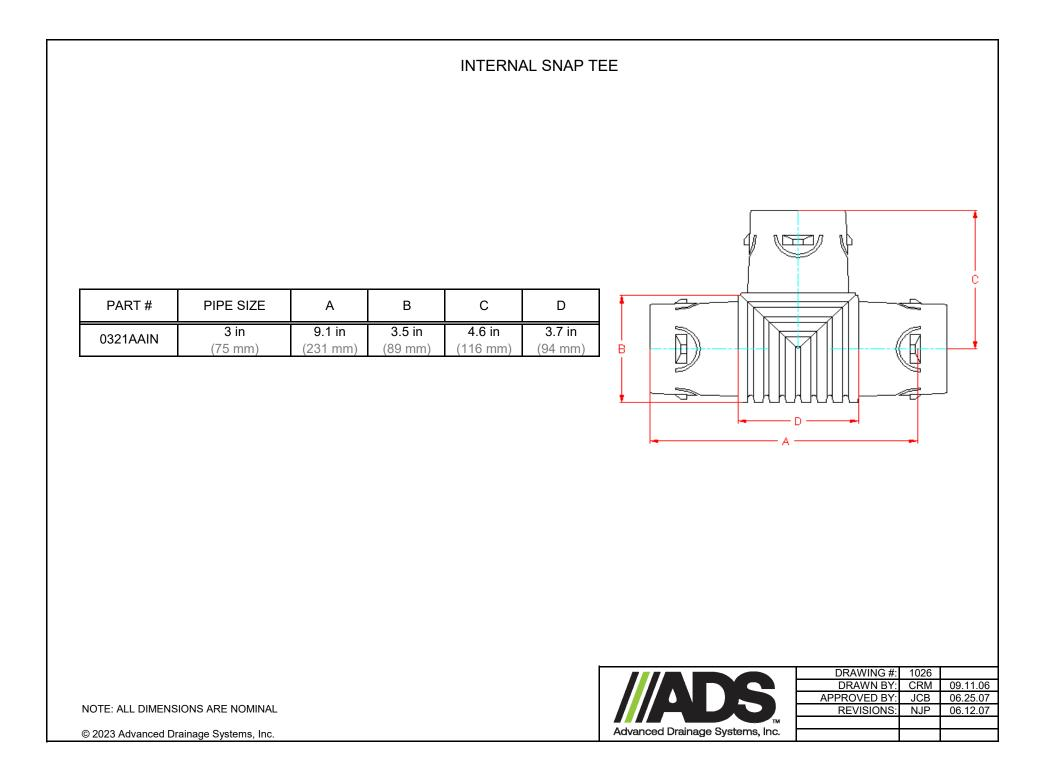


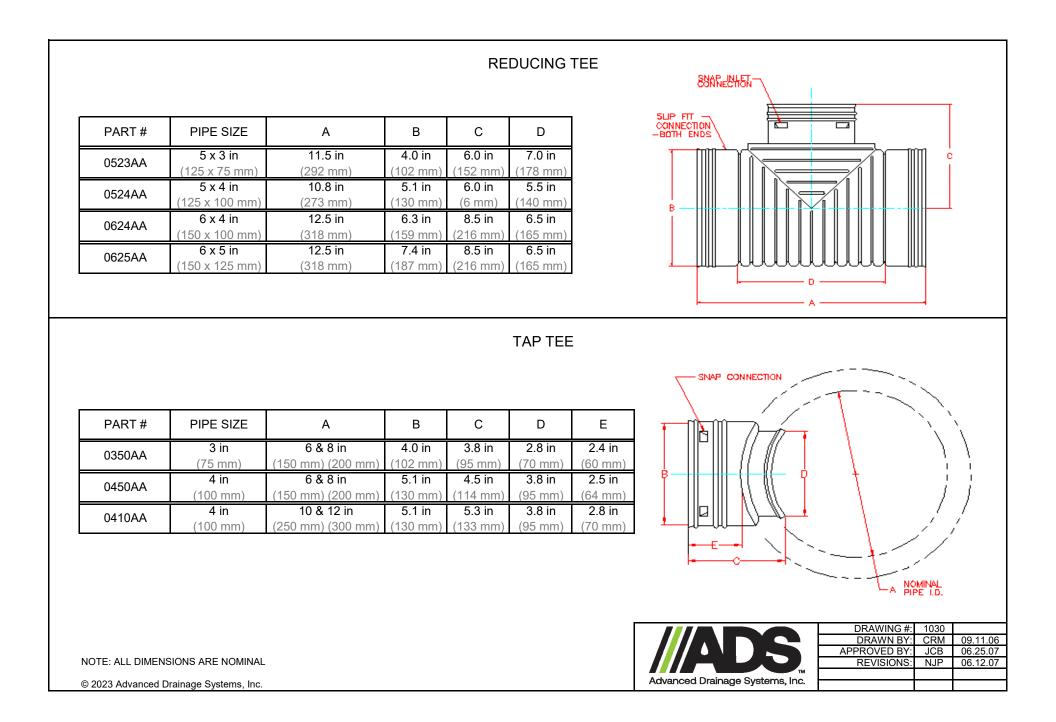
PART #	PIPE SIZE	А	В	С	D	Е
0321AA	3 in	9.9 in	3.5 in	5.8 in	4.7 in	7.5 in
032174	(75 mm)	(250 mm)	(89 mm)	(147 mm)	(119 mm)	(190 mm)

	DRAWING #:	1021	
	DRAWN BY:	CRM	09.11.06
	APPROVED BY:	JCB	06.25.07
	REVISIONS:	TJR	10.17.07
Advanced Drainage Systems, Inc.			

NOTE: ALL DIMENSIONS ARE NOMINAL







#### MULTIPLE TEE

0

0

В

0

C

1 3/4" TYP.

0

0

PART #	PIPE SIZE	А	В	С	D
0644AA	6 in	11.5 in	7.4 in	9.5 in	5.8 in
0044777	(150 mm)	(292 mm)	(187 mm)	(241 mm)	(146 mm)
0844AA	8 in	18.8 in	9.9 in	10.5 in	13.0 in
0044AA	(200 mm)	(476 mm)	(251 mm)	(6 mm)	(330 mm)
1044AA	10 in	21.0 in	12.3 in	11.8 in	15.0 in
1044AA	(250 mm)	(533 mm)	(311 mm)	(298 mm)	(381 mm)
1244AA	12 in	27.4 in	15.3 in	14.3 in	20.5 in
124477	(300 mm)	(695 mm)	(387 mm)	(362 mm)	(521 mm)

А

26.1 in

(664 mm)

29.6 in

(753 mm)

35.4 in

(899 mm)

В

14.7 in

(373 mm)

18.0 in

(457 mm)

21.6 in

(549 mm)

С

15.0 in

(381 mm)

18.4 in

(467 mm)

20.5 in

(521 mm)

D

20.3 in

(514 mm)

22.3 in

(565 mm)

24.8 in

(629 mm)

-	 A	
		TRUPT, RUP
B		

	DRAWING #:	1035	
	DRAWN BY:	CRM	09.11.06
	APPROVED BY:	JCB	06.25.07
	REVISIONS:	TJR	09/02/11
TM			
Advanced Drainage Systems, Inc.			

PART #

1247AA

1547AA

1847AA

PIPE SIZE

12 in

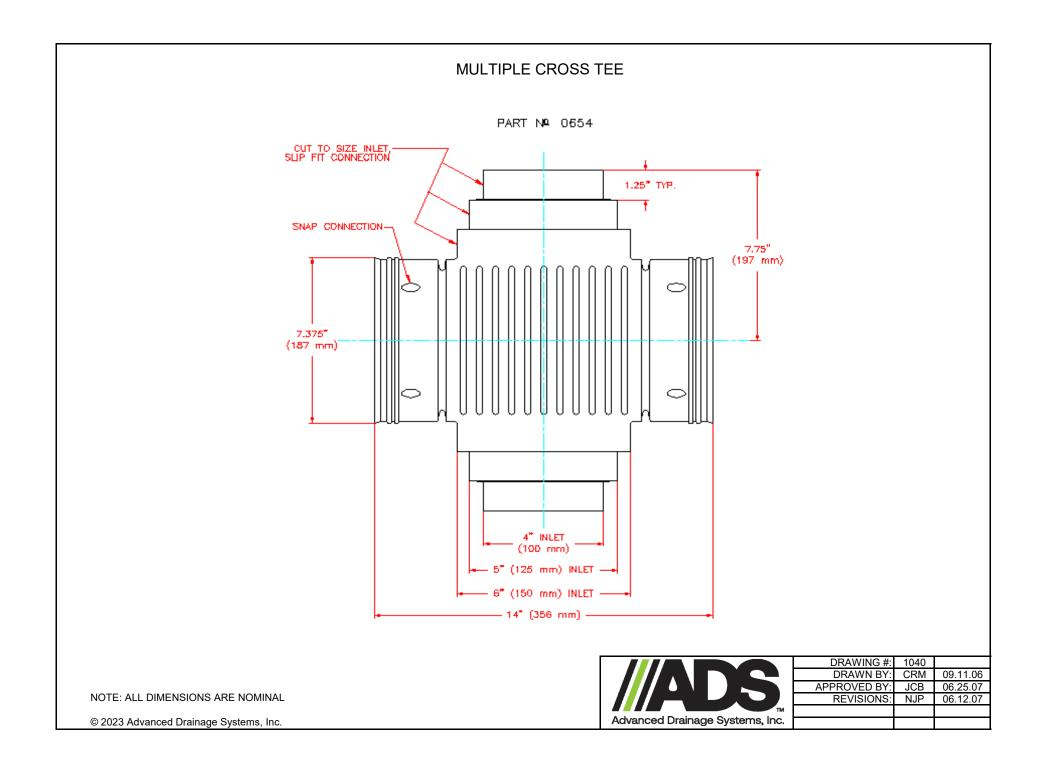
(300 mm)

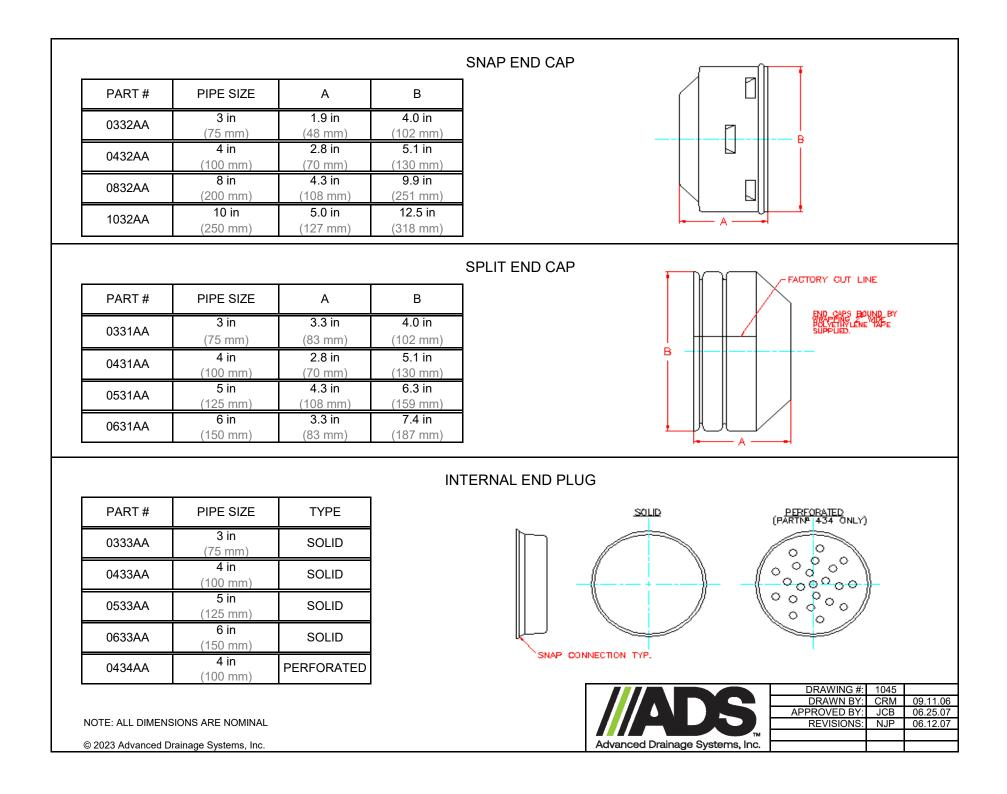
15 in

(375 mm)

18 in

(450 mm)





PART #PIPE SIZEAB0332AAIN3 in6.0 in3.5 in				
0332AAIN 3 in 6.0 in 3.5 in				
0332AAIN 3 in 6.0 in 3.5 in				
	PART #	PIPE SIZE	А	В
	0332AAIN	<b>3 in</b> (75 mm)	6.0 in (152 mm)	3.5 in (89 mm)

# INTERNAL SNAP PLUG

1		
 в 	E	E
•		<del>_</del>
	Ь <b></b> А -	

	DRAWING #:	1046	
	DRAWN BY:	CRM	09.11.06
	APPROVED BY:	JCB	06.25.07
	REVISIONS:	NJP	06.12.07
ТМ			
Advanced Drainage Systems, Inc.			

NOTE: ALL DIMENSIONS ARE NOMINAL