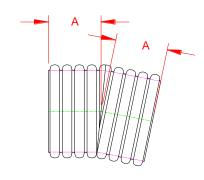
HP STORM DUAL WALL FABRICATED 11.25° BENDS 12" - 60" DIAMETER (PLAIN END)

PART #	PIPE SIZE	А	JOINT
1291ANP	12 in (300 mm)	7.9 in (201 mm)	ST
1591ANP	15 in (375 mm)	11.0 in (279 mm)	ST
1891ANP	18 in (450 mm)	10.9 in (277 mm)	ST
2491ANP	24 in (600 mm)	14.2 in (361 mm)	ST
3091ANP	30 in (750 mm)	17.9 in (455 mm)	ST
3691ANP	36 in (900 mm)	17.1 in (434 mm)	ST
4291ANP	42 in (1050 mm)	17.6 in (447 mm)	ST
4891ANP	48 in (1200 mm)	18.1 in (460 mm)	ST
6091ANP	60 in (1500 mm)	21.1 in (536 mm)	ST



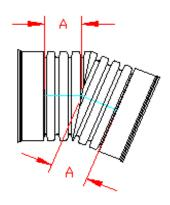


DRAWING #:	HP 9000	
DRAWN BY:	TJR	10/13/2009
APPROVED BY:		
REVISIONS:	TJR 5/13/201	

NOTE: ALL FITTINGS DIMENSIONS ARE FOR REFERENCE ONLY

HP STORM DUAL WALL FABRICATED 11.25° BENDS 12" - 24" DIAMETER (BELL\BELL)

PART #	PIPE SIZE	А	JOINT
1291AN65BP	12 in (300 mm)	4.3 in (109 mm)	WT
1591AN65BP	15 in (375 mm)	6.0 in (152 mm)	WT
1891AN65BP	18 in (450 mm)	5.8 in (147 mm)	WT
2491AN65BP	24 in (600 mm)	7.9 in (201 mm)	WT



WT (INCLUDES 2 GASKETS)

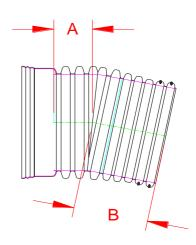


DRAWING #:	HP 9100	
DRAWN BY:	TJR	10/27/2009
APPROVED BY:		
REVISIONS:	TJR	5/13/2014

NOTE: ALL FITTINGS DIMENSIONS ARE FOR REFERENCE ONLY

HP STORM DUAL WALL FABRICATED 11.25° BENDS 30" - 60" DIAMETER (IB BELL\IB SPIGOT)

PART #	PIPE SIZE	А	В	JOINT
3091AN65BP	30 in (750 mm)	11.1 in (282 mm)	21.5 in (546 mm)	WT
3691AN65BP	36 in (900 mm)	21.1 in (535 mm)	21.9 in (556 mm)	WT
4291AN65BP	42 in (1050 mm)	13.1 in (331 mm)	22.0 in (559 mm)	WT
4891AN65BP	48 in (1200 mm)	12.9 in (327 mm)	23.5 in (597 mm)	WT
6091AN65BP	60 in (1500 mm)	15.1 in (384 mm)	29.3 in (743 mm)	WT



WT (INCLUDES 2 GASKETS)

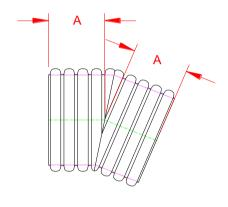


DRAWING #:	HP 9150	
DRAWN BY:	TJR	11/17/2009
APPROVED BY:		
REVISIONS:	TJR	5/13/2014

NOTE: ALL FITTINGS DIMENSIONS ARE FOR REFERENCE ONLY

HP STORM DUAL WALL FABRICATED 22.5° BENDS 12" - 60" DIAMETER (PLAIN END)

PART #	PIPE SIZE	А	JOINT
1292ANP	12 in (300 mm)	9.6 in (244 mm)	ST
1592ANP	15 in (375 mm)	13.1 in (333 mm)	ST
1892ANP	18 in (450 mm)	14.3 in (363 mm)	ST
2492ANP	24 in (600 mm)	18.9 in (480 mm)	ST
3092ANP	30 in (750 mm)	17.9 in (455 mm)	ST
3692ANP	36 in (900 mm)	21.5 in (546 mm)	ST
4292ANP	42 in (1050 mm)	24.9 in (632 mm)	ST
4892ANP	48 in (1200 mm)	23.8 in (605 mm)	ST
6092ANP	60 in (1500 mm)	33.2 in (843 mm)	ST

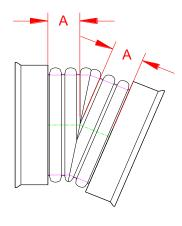




DRAWING #:	HP 9200	
DRAWN BY:	TJR	10/13/2009
APPROVED BY:		
REVISIONS:	TJR	5/13/2014

HP STORM DUAL WALL FABRICATED 22.5° BENDS 12" - 24" DIAMETER (BELL\BELL)

PART #	PIPE SIZE	А	JOINT
1292AN65BP	12 in (300 mm)	5.8 in (147 mm)	WT
1592AN65BP	15 in (375 mm)	5.4 in (137 mm)	WT
1892AN65BP	18 in (450 mm)	6.9 in (175 mm)	WT
2492AN65BP	24 in (600 mm)	9.5 in (241 mm)	WT



WT (INCLUDES 2 GASKETS)

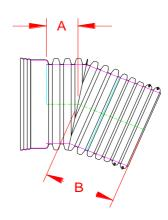


DRAWING #:	HP 9300	
DRAWN BY:	TJR	10/13/2009
APPROVED BY:		
REVISIONS:	TJR	5/13/2014
·		

NOTE: ALL FITTINGS DIMENSIONS ARE FOR REFERENCE ONLY

HP STORM DUAL WALL FABRICATED 22.5° BENDS 30" - 60" DIAMETER (IB BELL\IB SPIGOT)

PART #	PIPE SIZE	А	В	JOINT
3092AN65BP	30 in (750 mm)	11.1 in (282 mm)	25.5 in (647 mm)	WT
3692AN65BP	36 in (900 mm)	11.3 in (286 mm)	21.1 in (535 mm)	WT
4292AN65BP	42 in (1050 mm)	15.2 in (387 mm)	24.2 in (613 mm)	WT
4892AN65BP	48 in (1200 mm)	13.3 in (339 mm)	24.0 in (609 mm)	WT
6092AN65BP	60 in (1500 mm)	15.2 in (386 mm)	29.4 in (746 mm)	WT



WT (INCLUDES 2 GASKETS)

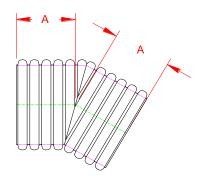


DRAWING #:	HP 9350	
DRAWN BY:	TJR	11/17/2009
APPROVED BY:		
REVISIONS:	TJR	5/13/2014

NOTE: ALL FITTINGS DIMENSIONS ARE FOR REFERENCE ONLY

HP STORM DUAL WALL FABRICATED 30° BENDS 12" - 60" DIAMETER (PLAIN END)

PART #	PIPE SIZE	А	JOINT
1295ANP	12 in (300 mm)	9.7 in (246 mm)	ST
1595ANP	15 in (375 mm)	12.4 in (315 mm)	ST
1895ANP	18 in (450 mm)	12.4 in (315 mm)	ST
2495ANP	24 in (600 mm)	15.9 in (404 mm)	ST
3095ANP	30 in (750 mm)	20.6 in (523 mm)	ST
3695ANP	36 in (900 mm)	25.9 in (658 mm)	ST
4295ANP	42 in (1050 mm)	22.3 in (566 mm)	ST
4895ANP	48 in (1200 mm)	22.7 in (577 mm)	ST
6095ANP	60 in (1500 mm)	26.0 in (660 mm)	ST



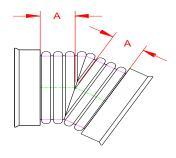


DRAWING #:	HP 9400	
DRAWN BY:	TJR	10/13/2009
APPROVED BY:		
REVISIONS:	TJR	5/13/2014

NOTE: ALL FITTINGS DIMENSIONS ARE FOR REFERENCE ONLY

HP STORM DUAL WALL FABRICATED 30° BENDS 12" - 24" DIAMETER (BELL\BELL)

PART#	PIPE SIZE	А	JOINT
1295AN65BP	12 in (300 mm)	5.8 in (147 mm)	WT
1595AN65BP	15 in (375 mm)	7.8 in (198 mm)	WT
1895AN65BP	18 in (450 mm)	6.7 in (170 mm)	WT
2495AN65BP	24 in (600 mm)	9.5 in (241 mm)	WT



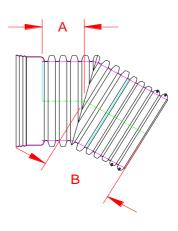
WT (INCLUDES 2 GASKETS)



DRAWING #:	HP 9500	
DRAWN BY:	TJR 10/13/20	
APPROVED BY:		
REVISIONS:	TJR 5/13/20	

HP STORM DUAL WALL FABRICATED 30° BENDS 30" - 60" DIAMETER (IB BELL\IB SPIGOT)

PART #	PIPE SIZE	А	В	JOINT
3095AN65BP	30 in (750 mm)	14.9 in (379 mm)	25.3 in (643 mm)	WT
3695AN65BP	36 in (900 mm)	15.7 in (398 mm)	25.5 in (647 mm)	WT
4295AN65BP	42 in (1050 mm)	17.8 in (451 mm)	21.6 in (547 mm)	WT
4895AN65BP	48 in (1200 mm)	17.5 in (443 mm)	28.1 in (714 mm)	WT
6095AN65BP	60 in (1500 mm)	20.0 in (508 mm)	34.2 in (868 mm)	WT



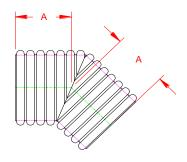
WT (INCLUDES 2 GASKETS)



DRAWING #:		
DRAWN BY:	TJR	11/17/2009
APPROVED BY:		
REVISIONS:	TJR	5/13/2014

HP STORM DUAL WALL FABRICATED 45° BENDS 12" - 60" DIAMETER (PLAIN END)

PART #	PIPE SIZE	А	JOINT
1297ANP	12 in (300 mm)	11.5 in (292 mm)	ST
1597ANP	15 in (375 mm)	13.0 in (330 mm)	ST
1897ANP	18 in (450 mm)	17.4 in (442 mm)	ST
2497ANP	24 in (600 mm)	22.1 in (561 mm)	ST
3097ANP	30 in (750 mm)	25.8 in (655 mm)	ST
3697ANP	36 in (900 mm)	29.3 in (744 mm)	ST
4297ANP	42 in (1050 mm)	31.1 in (790 mm)	ST
4897ANP	48 in (1200 mm)	30.2 in (767 mm)	ST
6097ANP	60 in (1500 mm)	42.0 in (1067 mm)	ST



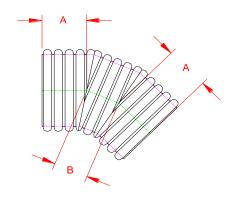


DRAWING #:	HP 9575	
DRAWN BY:	TJR	2/5/2010
APPROVED BY:		
REVISIONS:	TJR	5/13/2014

NOTE: ALL FITTINGS DIMENSIONS ARE FOR REFERENCE ONLY

HP STORM DUAL WALL FABRICATED SWEEPING 45° BENDS 12" - 60" DIAMETER (PLAIN END)

PART #	PIPE SIZE	А	В	JOINT
1294ANP	12 in (300 mm)	9.6 in (244 mm)	7.7 in (196 mm)	ST
1594ANP	15 in (375 mm)	13.1 in (333 mm)	7.9 in (200 mm)	ST
1894ANP	18 in (450 mm)	14.3 in (363 mm)	10.1 in (257 mm)	ST
2494ANP	24 in (600 mm)	18.9 in (480 mm)	12.4 in (314 mm)	ST
3094ANP	30 in (750 mm)	17.9 in (455 mm)	15.9 in (404 mm)	ST
3694ANP	36 in (900 mm)	21.5 in (546 mm)	16.8 in (426 mm)	ST
4294ANP	42 in (1050 mm)	24.9 in (632 mm)	19.0 in (482 mm)	ST
4894ANP	48 in (1200 mm)	24.4 in (620 mm)	22.7 in (575 mm)	ST
6094ANP	60 in (1500 mm)	33.2 in (843 mm)	24.4 in (621 mm)	ST



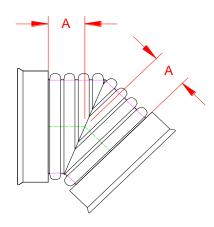


DRAWING #:	HP 9600	
DRAWN BY:	TJR	10/13/2009
APPROVED BY:		
REVISIONS:	TJR	5/13/2014

NOTE: ALL FITTINGS DIMENSIONS ARE FOR REFERENCE ONLY

HP STORM DUAL WALL FABRICATED 45° BENDS 12" - 24" DIAMETER (BELL\BELL)

PART #	PIPE SIZE	А	JOINT
1297AN65BP	12 in (300 mm)	5.8 in (147 mm)	WT
1597AN65BP	15 in (375 mm)	7.8 in (198 mm)	WT
1897AN65BP	18 in (450 mm)	6.7 in (170 mm)	WT
2497AN65BP	24 in (600 mm)	9.5 in (241 mm)	WT



WT (INCLUDES 2 GASKETS)

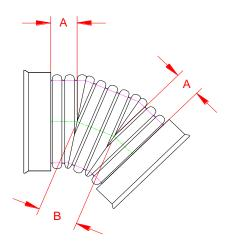


DRAWING #:	HP 9650	
DRAWN BY:	TJR 1/5/2010	
APPROVED BY:		
REVISIONS:	: TJR 5/13/201	

NOTE: ALL FITTINGS DIMENSIONS ARE FOR REFERENCE ONLY

HP STORM DUAL WALL FABRICATED SWEEPING 45° BENDS 12" - 24" DIAMETER (BELL\BELL)

PART #	PIPE SIZE	А	В	JOINT
1294AN65BP	12 in (300 mm)	5.7 in (144 mm)	7.7 in (196 mm)	WT
1594AN65BP	15 in (375 mm)	5.2 in (133 mm)	7.9 in (200 mm)	WT
1894AN65BP	18 in (450 mm)	6.4 in (162 mm)	10.1 in (257 mm)	WT
2494AN65BP	24 in (600 mm)	9.4 in (238 mm)	12.4 in (314 mm)	WT



WT (INCLUDES 2 GASKETS)

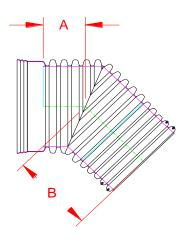


DRAWING #:	HP 9700	
DRAWN BY:	TJR 10/13/200	
APPROVED BY:		
REVISIONS:	TJR	5/13/2014

NOTE: ALL FITTINGS DIMENSIONS ARE FOR REFERENCE ONLY

HP STORM DUAL WALL FABRICATED 45° BENDS 30" - 60" DIAMETER (IB BELL\IB SPIGOT)

PART #	PIPE SIZE	А	В	JOINT
3097AN65BP	30 in (750 mm)	14.9 in (379 mm)	29.3 in (743 mm)	WT
3697AN65BP	36 in (900 mm)	13.8 in (351 mm)	23.6 in (600 mm)	WT
4297AN65BP	42 in (1050 mm)	21.4 in (544 mm)	25.2 in (640 mm)	WT
4897AN65BP	48 in (1200 mm)	19.7 in (501 mm)	30.4 in (771 mm)	WT
6097AN65BP	60 in (1500 mm)	24.0 in (610 mm)	38.2 in (970 mm)	WT



WT (INCLUDES 2 GASKETS)

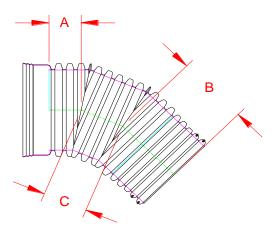


DRAWING #:	HP 9725	
DRAWN BY:	TJR 11/17/20	
APPROVED BY:		
REVISIONS:	TJR	5/13/2014

NOTE: ALL FITTINGS DIMENSIONS ARE FOR REFERENCE ONLY

HP STORM DUAL WALL FABRICATED SWEEPING 45° BENDS 30" - 60" DIAMETER (IB BELL\IB SPIGOT)

PART #	PIPE SIZE	Α	В	С	JOINT
3094AN65BP	30 in	11.4 in	25.7 in	15.9 in	WT
	(750 mm)	(288 mm)	(653 mm)	(404 mm)	
3694AN65BP	36 in	11.3 in	21.1 in	16.8 in	WT
3034/110301	(900 mm)	(286 mm)	(535 mm)	(426 mm)	VV 1
4294AN65BP	42 in	15.2 in	24.2 in	19.0 in	WT
4234AN03DF	(1050 mm)	(387 mm)	(613 mm)	(482 mm)	VVI
4894AN65BP	48 in	13.9 in	24.6 in	22.7 in	WT
4094AN03DF	(1200 mm)	(354 mm)	(624 mm)	(575 mm)	VVI
6094AN65BP	60 in	15.2 in	29.4 in	24.4 in	WT
0094AN03DF	(1500 mm)	(386 mm)	(746 mm)	(621 mm)	VVI



WT (INCLUDES 2 GASKETS)

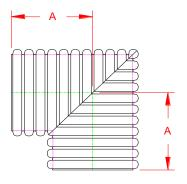


DRAWING #:	HP 9750	
DRAWN BY:	TJR 11/17/200	
APPROVED BY:		
REVISIONS:	TJR 5/13/201	

NOTE: ALL FITTINGS DIMENSIONS ARE FOR REFERENCE ONLY

HP STORM DUAL WALL FABRICATED 90° BENDS 12" - 60" DIAMETER (PLAIN END)

PART#	PIPE SIZE	А	JOINT
1298ANP	12 in (300 mm)	14.7 in (372 mm)	ST
1598ANP	15 in (375 mm)	19.5 in (495 mm)	ST
1898ANP	18 in (450 mm)	22.6 in (575 mm)	ST
2498ANP	24 in (600 mm)	24.1 in (611 mm)	ST
3098ANP	30 in (750 mm)	34.3 in (872 mm)	ST
3698ANP	36 in (900 mm)	36.8 in (933 mm)	ST
4298ANP	42 in (1050 mm)	41.9 in (1064 mm)	ST
4898ANP	48 in (1200 mm)	45.1 in (1146 mm)	ST
6098ANP	60 in (1500 mm)	52.6 in (1335 mm)	ST



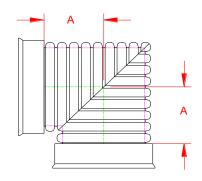


DRAWING #:	HP 9800	
DRAWN BY:	TJR	2/8/2010
APPROVED BY:		
REVISIONS:	TJR	5/13/2014

NOTE: ALL FITTINGS DIMENSIONS ARE FOR REFERENCE ONLY

HP STORM DUAL WALL FABRICATED 90° BENDS 12" - 24" DIAMETER (BELL\BELL)

PART #	PIPE SIZE	А	JOINT
1298AN65BP	12 in (300 mm)	10.8 in (274 mm)	WT
1598AN65BP	15 in (375 mm)	11.8 in (300 mm)	WT
1898AN65BP	18 in (450 mm)	14.7 in (373 mm)	WT
2498AN65BP	24 in (600 mm)	17.7 in (450 mm)	WT



WT (INCLUDES 2 GASKETS)

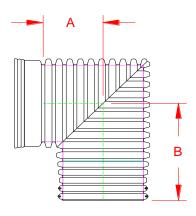


DRAWING #:	HP 9850	
DRAWN BY:	TJR 2/9/201	
APPROVED BY:		
REVISIONS:	TJR	5/13/2014

NOTE: ALL FITTINGS DIMENSIONS ARE FOR REFERENCE ONLY

HP STORM DUAL WALL FABRICATED 90° BENDS 30" - 60" DIAMETER (IB BELL\IB SPIGOT)

PART #	PIPE SIZE	А	В	JOINT
3098AN65BP	30 in (750 mm)	23.8 in (605 mm)	38.2 in (969 mm)	WT
3698AN65BP	36 in (900 mm)	26.5 in (673 mm)	36.3 in (923 mm)	WT
4298AN65BP	42 in (1050 mm)	32.2 in (818 mm)	41.1 in (1045 mm)	WT
4898AN65BP	48 in (1200 mm)	34.7 in (880 mm)	45.3 in (1150 mm)	WT
6098AN65BP	60 in (1500 mm)	46.5 in (1180 mm)	54.7 in (1390 mm)	WT



WT (INCLUDES 2 GASKETS)



DRAWING #:	HP 9900				
DRAWN BY:	TJR 2/9/2010				
APPROVED BY:					
REVISIONS:	TJR 5/13/201				

NOTE: ALL FITTINGS DIMENSIONS ARE FOR REFERENCE ONLY