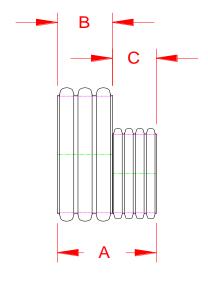
HP STORM DUAL WALL FABRICATED REDUCERS $15" \times 12" - 36" \times 24"$ DIAMETER (PLAIN END)

PART#	PIPE SIZE	А	В	С	JOINT
1574ANP	15 x 12 in (375x 300 mm)	17.7 in (449 mm)	7.9 in (200 mm)	9.8 in (249 mm)	ST
1874ANP	18 x 12 in (450 x 300 mm)	17.7 in (450 mm)	7.9 in (201 mm)	9.8 in (249 mm)	ST
1875ANP	18 x 15 in (450 x 375mm)	18.4 in (468 mm)	7.9 in (201 mm)	10.5 in (266 mm)	ST
2474ANP	24 x 12 in (600 x 300 mm)	19.3 in (491 mm)	9.5 in (242 mm)	9.8 in (249 mm)	ST
2475ANP	24 x 15 in (600 x 375 mm)	20.0 in (509 mm)	9.5 in (242 mm)	10.5 in (266 mm)	ST
2476ANP	24 x 18 in (600 x 450 mm)	20.1 in (511 mm)	9.5 in (242 mm)	10.6 in (268 mm)	ST
3074ANP	30 x 12 in (750 x 300 mm)	21.7 in (552 mm)	11.9 in (303 mm)	9.8 in (249 mm)	ST
3075ANP	30 x 15 in (750 x 375 mm)	22.4 in (569 mm)	11.9 in (303 mm)	10.5 in (266 mm)	ST
3076ANP	30 x 18 in (750 x 450 mm)	22.5 in (572 mm)	11.9 in (303 mm)	10.6 in (268 mm)	ST
3077ANP	30 x 24 in (750 x 600 mm)	24.5 in (621 mm)	11.9 in (303 mm)	12.5 in (318 mm)	ST
3674ANP	36 x 12 in (900 x 300 mm)	25.5 in (649 mm)	15.7 in (400 mm)	9.8 in (249 mm)	ST
3675ANP	36 x 15 in (900 x 375 mm)	26.2 in (666 mm)	15.7 in (400 mm)	10.5 in (266 mm)	ST
3676ANP	36 x 18 in (900 x 450 mm)	26.3 in (668 mm)	15.7 in (400 mm)	10.6 in (268 mm)	ST
3677ANP	36 x 24 in (900 x 600 mm)	28.3 in (718 mm)	15.7 in (400 mm)	15.5 in (394 mm)	ST

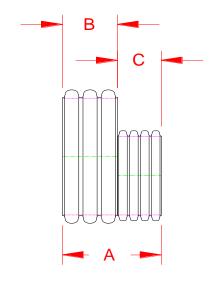




DRAWING #:	HP 12000	
DRAWN BY:	TJR	10/19/2009
APPROVED BY:		
REVISIONS:	TJR	5/13/2014

HP STORM DUAL WALL FABRICATED REDUCERS $42" \times 12" - 60" \times 24"$ DIAMETER (PLAIN END)

PART#	PIPE SIZE	А	В	С	JOINT
4274ANP	42 x 12 in (1050x 300 mm)	25.2 in (641 mm)	15.4 in (392 mm)	9.8 in (249 mm)	ST
4275ANP	42 x 15 in (1050 x 375 mm)	25.9 in (658 mm)	15.4 in (392 mm)	10.5 in (266 mm)	ST
4276ANP	42 x 18 in (1050 x 450mm)	26.0 in (660 mm)	15.4 in (392 mm)	10.6 in (268 mm)	ST
4277ANP	42 x 24 in (1050 x 600 mm)	27.9 in (710 mm)	15.4 in (392 mm)	12.5 in (318 mm)	ST
4874ANP	48 x 12 in (1200 x 300 mm)	25.5 in (648 mm)	15.7 in (399 mm)	9.8 in (249 mm)	ST
4875ANP	48 x 15 in (1200 x 375 mm)	26.2 in (665 mm)	15.7 in (399 mm)	10.5 in (266 mm)	ST
4876ANP	48 x 18 in (1200 x 450 mm)	26.3 in (667 mm)	15.7 in (399 mm)	10.6 in (268 mm)	ST
4877ANP	48 x 24 in (1200 x 600 mm)	28.2 in (717 mm)	15.7 in (399 mm)	12.5 in (318 mm)	ST
6074ANP	60 x 12 in (1500 x 300 mm)	27.8 in (706 mm)	18.0 in (457 mm)	9.8 in (249 mm)	ST
6075ANP	60 x 15 in (1500 x 375 mm)	28.5 in (723 mm)	18.0 in (457 mm)	10.5 in (266 mm)	ST
6076ANP	60 x 18 in (1500 x 450 mm)	28.6 in (726 mm)	18.0 in (457 mm)	10.6 in (268 mm)	ST
6077ANP	60 x 24 in (1500 x 600 mm)	30.5 in (775 mm)	18.0 in (457 mm)	12.5 in (318 mm)	ST





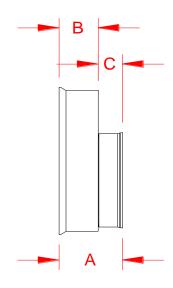
DRAWING #:	HP 12100	
DRAWN BY:	TJR	10/19/2009
APPROVED BY:		
REVISIONS:	TJR	5/13/2014

NOTE: ALL FITTINGS DIMENSIONS ARE FOR REFERENCE ONLY

© 2021 Advanced Drainage Systems, Inc.

HP STORM DUAL WALL FABRICATED REDUCERS 15" x 12" - 24" x 18" DIAMETER (BELL\BELL)

PART #	PIPE SIZE	Α	В	С	JOINT
1574AN65BP	15 x 12 in	14.3 in	7.8 in	6.5 in	WT
	(375x 300 mm)	(362 mm)	(197 mm)	(165 mm)	
1874AN65BP	18 x 12 in	15.4 in	8.9 in	6.5 in	WT
1074/1100001	(450 x 300 mm)	(391 mm)	(226 mm)	(165 mm)	VV 1
1875AN65BP	18 x 15 in	16.6 in	83.9 in	7.8 in	WT
107 JANUJUP	(450 x 375mm)	(422 mm)	(2131 mm)	(197 mm)	VVI
2474AN65BP	24 x 12 in	13.5 in	7.0 in	6.5 in	WT
2474AN03DF	(600 x 300 mm)	(343 mm)	(178 mm)	(165 mm)	VV 1
2475AN65BP	24 x 15 in	14.8 in	7.0 in	7.8 in	WT
247 SANOSDP	(600 x 375 mm)	(375 mm)	(178 mm)	(197 mm)	VVI
2476AN65BP	24 x 18 in	15.9 in	7.0 in	8.9 in	WT
Z41 UANOODP	(600 x 450 mm)	(403 mm)	(178 mm)	(226 mm)	VVI



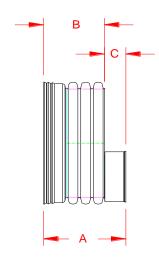
WT (INCLUDES 2 GASKETS)



DRAWING #:	HP 12200	
DRAWN BY:	TJR	10/19/2009
APPROVED BY:		
REVISIONS:	TJR	5/13/2014

HP STORM DUAL WALL FABRICATED REDUCERS 30" x 12" - 36" x 24" DIAMETER (IB BELL\BELL)

PART #	PIPE SIZE	А	В	С	JOINT
3074AN65BP	30 x 12 in	25.1 in	18.6 in	6.5 in	WT
007 17 (TOOD)	(750 x 300 mm)	(638 mm)	(472 mm)	(165 mm)	• • •
3075AN65BP	30 x 15 in	26.4 in	18.6 in	7.8 in	WT
3073/N03B1	(750 x 375 mm)	(669 mm)	(472 mm)	(197 mm)	V V 1
3076AN65BP	30 x 18 in	27.5 in	18.6 in	8.9 in	WT
307 0AN03DI	(750 x 450mm)	(698 mm)	(472 mm)	(226 mm)	V I
3077AN65BP	30 x 24 in	25.6 in	18.6 in	7.0 in	WT
3011AN03DF	(750 x 600 mm)	(650 mm)	(472 mm)	(178 mm)	VVI
3674AN65BP	36 x 12 in	26.0 in	19.5 in	6.5 in	WT
3074/110301	(900 x 300 mm)	(661 mm)	(496 mm)	(165 mm)	V 1
3675AN65BP	36 x 15 in	27.3 in	19.5 in	7.8 in	WT
307 3AN03DF	(900 x 375 mm)	(693 mm)	(496 mm)	(197 mm)	V V I
3676AN65BP	36 x 18 in	28.4 in	19.5 in	8.9 in	WT
3070/110301	(900 x 450 mm)	(721 mm)	(496 mm)	(226 mm)	V V I
3677AN65BP	36 x 24 in	26.5 in	19.5 in	7.0 in	WT
JOTTANOODE	(900 x 600 mm)	(674 mm)	(496 mm)	(178 mm)	V V I



WT (INCLUDES 1 GASKETS)



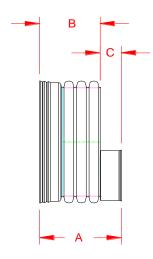
DRAWING #:	HP 12250	
DRAWN BY:	TJR	8/6/2010
APPROVED BY:		
REVISIONS:	TJR	5/13/2014

NOTE: ALL FITTINGS DIMENSIONS ARE FOR REFERENCE ONLY

© 2021 Advanced Drainage Systems, Inc.

HP STORM DUAL WALL FABRICATED REDUCERS 42" x 12" - 60" x 24" DIAMETER (IB BELL\BELL)

PART #	PIPE SIZE	А	В	С	JOINT
4274AN65BP	42 x 12 in	31.0 in	24.5 in	6.5 in	WT
	(1050x 300 mm)	(788 mm)	(623 mm)	(165 mm)	
4275AN65BP	42 x 15 in	32.3 in	24.5 in	7.8 in	WT
427 3/1103B1	(1050 x 375 mm)	(820 mm)	(623 mm)	(197 mm)	VV 1
4276AN65BP	42 x 18 in	33.4 in	24.5 in	8.9 in	WT
4270AN03BF	(1050 x 450mm)	(849 mm)	(623 mm)	(226 mm)	VVI
4277AN65BP	42 x 24 in	31.5 in	24.5 in	7.0 in	WT
42//AIN03DP	(1050 x 600 mm)	(801 mm)	(623 mm)	(178 mm)	VVI
4074 A NGEDD	48 x 12 in	31.7 in	25.2 in	6.5 in	WT
4874AN65BP	(1200 x 300 mm)	(806 mm)	(641 mm)	(165 mm)	VVI
407E A NICED D	48 x 15 in	33.0 in	25.2 in	7.8 in	\A/T
4875AN65BP	(1200 x 375 mm)	(838 mm)	(641 mm)	(197 mm)	WT
4076 A NGEDD	48 x 18 in	34.1 in	25.2 in	8.9 in	WT
4876AN65BP	(1200 x 450 mm)	(867 mm)	(641 mm)	(226 mm)	VVI
4077 A NCEDD	48 x 24 in	32.2 in	25.2 in	7.0 in	\A/T
4877AN65BP	(1200 x 600 mm)	(819 mm)	(641 mm)	(178 mm)	WT
COZ4ANGEDD	60 x 12 in	36.5 in	30.0 in	6.5 in	WT
6074AN65BP	(1500 x 300 mm)	(928 mm)	(763 mm)	(165 mm)	VVI
6075AN65BP	60 x 15 in	37.8 in	30.0 in	7.8 in	WT
0073AN03DP	(1500 x 375 mm)	(960 mm)	(763 mm)	(197 mm)	VVI
6076AN65BP	60 x 18 in	38.9 in	30.0 in	8.4 in	WT
6076AN65BP	(1500 x 450 mm)	(988 mm)	(763 mm)	(213 mm)	VVI
6077AN65BP	60 x 24 in	37.0 in	30.0 in	7.0 in	WT
OUTTAINOODE	(1500 x 600 mm)	(941 mm)	(763 mm)	(178 mm)	VVI



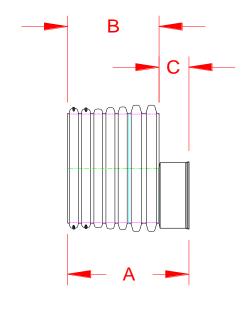
WT (INCLUDES 1 GASKETS)



DRAWING #:	HP 12300	
DRAWN BY:	TJR	11/17/2009
APPROVED BY:		
REVISIONS:	TJR	5/13/2014

HP STORM DUAL WALL FABRICATED REDUCERS 30" × 12" - 36" × 24" DIAMETER (IB SPIGOT\BELL)

PART#	PIPE SIZE	А	В	С	JOINT
3074AN65GP	30 x 12 in (750x 300 mm)	30.2 in (767 mm)	23.7 in (602 mm)	6.5 in (165 mm)	WT
3075AN65GP	30 x 15 in (750 x 375 mm)	31.4 in (799 mm)	23.7 in (602 mm)	7.8 in (197 mm)	WT
3076AN65GP	30 x 18 in (750 x 450mm)	32.6 in (827 mm)	23.7 in (602 mm)	8.9 in (226 mm)	WT
3077AN65GP	30 x 24 in (750 x 600 mm)	30.7 in (780 mm)	23.7 in (602 mm)	7.0 in (178 mm)	WT
3674AN65GP	36 x 12 in (900 x 300 mm)	27.1 in (687 mm)	20.6 in (522 mm)	6.5 in (165 mm)	WT
3675AN65GP	36 x 15 in (900 x 375 mm)	28.3 in (719 mm)	20.6 in (522 mm)	7.8 in (197 mm)	WT
3676AN65GP	36 x 18 in (900 x 450 mm)	29.4 in (748 mm)	20.6 in (522 mm)	8.9 in (226 mm)	WT
3677AN65GP	36 x 24 in (900 x 600 mm)	27.6 in (700 mm)	20.6 in (522 mm)	7.0 in (178 mm)	WT



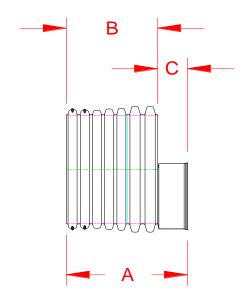
WT (INCLUDES 2 GASKETS)



DRAWING #:	HF	12350
DRAWN BY:	TJR	8/6/2010
APPROVED BY:		
REVISIONS:	TJR	5/13/2014

HP STORM DUAL WALL FABRICATED REDUCERS 42" × 12" - 60" × 24" DIAMETER (IB SPIGOT\BELL)

PART #	PIPE SIZE	Α	В	С	JOINT
4274AN65GP	42 x 12 in	31.4 in	24.9 in	6.5 in	WT
	(1050x 300 mm)	(799 mm)	(633 mm)	(165 mm)	VVI
4275AN65GP	42 x 15 in	32.7 in	24.9 in	7.8 in	WT
	(1050 x 375 mm)	(830 mm)	(633 mm)	(197 mm)	VVI
4276AN65GP	42 x 18 in	33.8 in	24.9 in	8.9 in	WT
	(1050 x 450mm)	(859 mm)	(633 mm)	(226 mm)	VVI
4277AN65GP	42 x 24 in	31.9 in	24.9 in	7.0 in	WT
	(1050 x 600 mm)	(811 mm)	(633 mm)	(178 mm)	V V I
4874AN65GP	48 x 12 in	32.8 in	26.3 in	6.5 in	WT
	(1200 x 300 mm)	(834 mm)	(669 mm)	(165 mm)	VVI
4875AN65GP	48 x 15 in	34.1 in	26.3 in	7.8 in	WT
	(1200 x 375 mm)	(866 mm)	(669 mm)	(197 mm)	V V I
4876AN65GP	48 x 18 in	35.2 in	26.3 in	8.9 in	WT
	(1200 x 450 mm)	(894 mm)	(669 mm)	(226 mm)	V V I
4877AN65GP	48 x 24 in	33.3 in	26.3 in	7.0 in	WT
	(1200 x 600 mm)	(847 mm)	(669 mm)	(178 mm)	V V I
6074AN65GP	60 x 12 in	38.7 in	32.2 in	6.5 in	WT
	(1500 x 300 mm)	(982 mm)	(817 mm)	(165 mm)	V V I
6075AN65GP	60 x 15 in	39.9 in	32.2 in	7.8 in	WT
	(1500 x 375 mm)	(1014 mm)	(817 mm)	(197 mm)	V V I
6076AN65GP	60 x 18 in	41.1 in	32.2 in	8.4 in	WT
	(1500 x 450 mm)	(1043 mm)	(817 mm)	(213 mm)	•••
6077AN65GP	60 x 24 in	39.2 in	32.2 in	7.0 in	WT
	(1500 x 600 mm)	(995 mm)	(817 mm)	(178 mm)	** '



WT (INCLUDES 2 GASKETS)



DRAWING #:	HP 12400		
DRAWN BY:	TJR	11/17/2009	
APPROVED BY:			
REVISIONS:	TJR	5/13/2014	
·			