4" Duraslot[®] Variable Slot Riser Submittal Package



Package Contents

- 1. Product overview a. ADS standard specification
- 2. Duraslot standard drawings
 - a. Slot dimensions
 - b. Pipe configuration
 - c. Coupler band fitting
 - d. Adapter fitting
 - e. End cap fitting
 - f. Grated assembly
 - g. Open top assembly



adspipe.com 800-821-6710

ADS DURASLOT[®] PIPE SPECIFICATION

Scope

This specification describes 4- through 36-inch (100 to 900 mm) ADS DURASLOT pipe for use in surface drain applications.

Pipe Requirements

DURASLOT pipe, as manufactured and distributed by ADS, Inc., shall have a smooth interior and annular exterior corrugations with an aluminum slot grate frame mounted longitudinally along the length of the pipe to accept the grate while maintaining the original pipe diameter.

- 4- through 10-inch (100 to 250mm) pipe shall meet AASHTO M252, Type S.
- 12- through 36-inch (300 to 900 mm) pipe shall meet AASHTO M294, Type S or ASTM F2306.
- Manning's "n" value for use in design shall be 0.012.

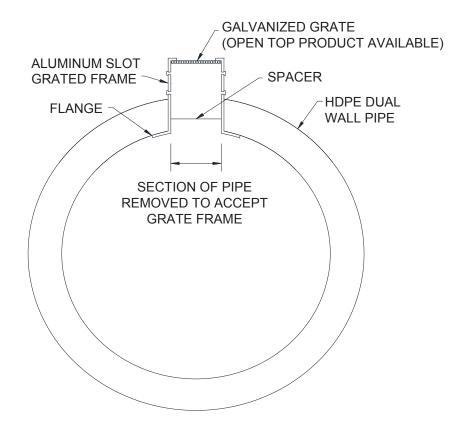
The aluminum slot grate frame shall be manufactured from 0.063" tempered commercial aluminum meeting the requirements of ASTM B209, consisting of two parallel plates separated by spacers spanning the slot on 6" centers. The grate shall be $\frac{1}{2}$ - #13 galvanized steel. The grate shall have a diamond-shaped opening and be ADA compliant. The flange at the bottom of the aluminum slot grate frame shall be riveted to the pipe with a minimum of two rivets per linear foot.

Fittings

DURASLOT fittings shall be modified from fittings which conform to AASHTO M252, AASHTO M294, or ASTM F2306.

Installation

Installation shall be in accordance with ADS recommended installation instructions. Contact your local ADS representative or visit <u>www.ads-pipe.com</u> for a copy of the latest installation guidelines.



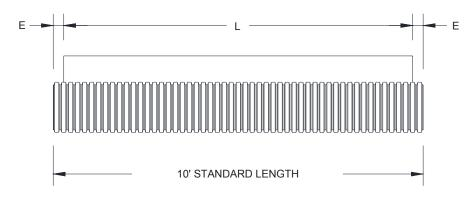
ADS DURASLOT® STANDARD DIMENSIONS

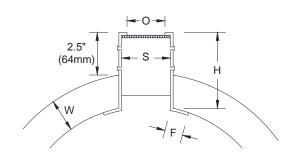
	Nominal Pipe Diameter,in (mm)									
	4"(100)	6"(150)	8"(200)	10"(250)	12"(300)	15"(375)	18"(450)	24"(600)	30"(750)	36"(900)
L		118	3"				1	16"		
(Drain Grate Length)		(300	0)			(2950)				
E		1'				2" (50)				
(Pipe End Length)		(25	5)							
Н	2.75"	3"	3"	3"	3.5"	3.75"	4"	4.75"	5"	5.25"
(2.5" slot)	(70)	(75)	(75)	(75)	(90)	(95)	(100)	(120)	(125)	(130)
Н	6.25"	6.5"	6.5"	6.5"	7"	7"	7"	7.25"	8.25"	8.25"
(6.0" slot)	(160)	(165)	(165)	(165)	(175)	(175)	(175)	(185)	(210)	(210)
W	0.34"	0.46"	0.61"	0.73"	1.15"	1.30"	1.57"	1.86"	2.55"	2.85"
(Pipe Width w/ Corrugation)	(9)	(12)	(15)	(18)	(30)	(33)	(40)	(47)	(65)	(72)
F	0.5"	0.75"	0.75"	0.75"	0.75"	0.75"	0.75"	1.0"	1.0"	1.0"
(Flange Length)	(13)	(19)	(19)	(19)	(19)	(19)	(19)	(25)	(25)	(25)
0	1.25"	1.75"	1.75"	1.75"	1.75"	1.75"	1.75"	1.75"	1.75"	1.75"
(Opening Width)	(32)	(45)	(45)	(45)	(45)	(45)	(45)	(45)	(45)	(45)
S	1.75"	2.25"	2.25"	2.25"	2.25"	2.25"	2.25"	2.25"	2.25"	2.25"
(Slot Width)	(45)	(57)	(57)	(57)	(57)	(57)	(57)	(57)	(57)	(57)

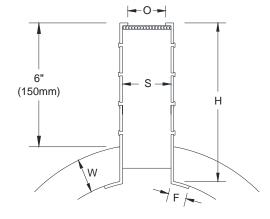
Note:

1. Variable and custom slot heights upon request. Production of variable and custom slots will require approval by engineering services and fabrication. Signed shop drawings also required from interested party.

2. Other grate material options upon request. Contact local ADS representative for availability of grate material option.



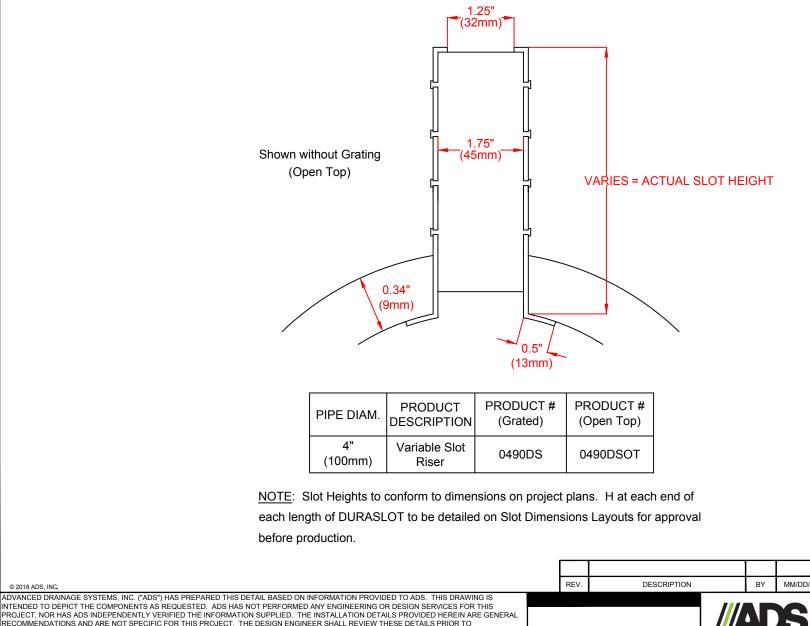




4 – 12" (100 – 300mm)

4 – 36" (100 – 900mm)

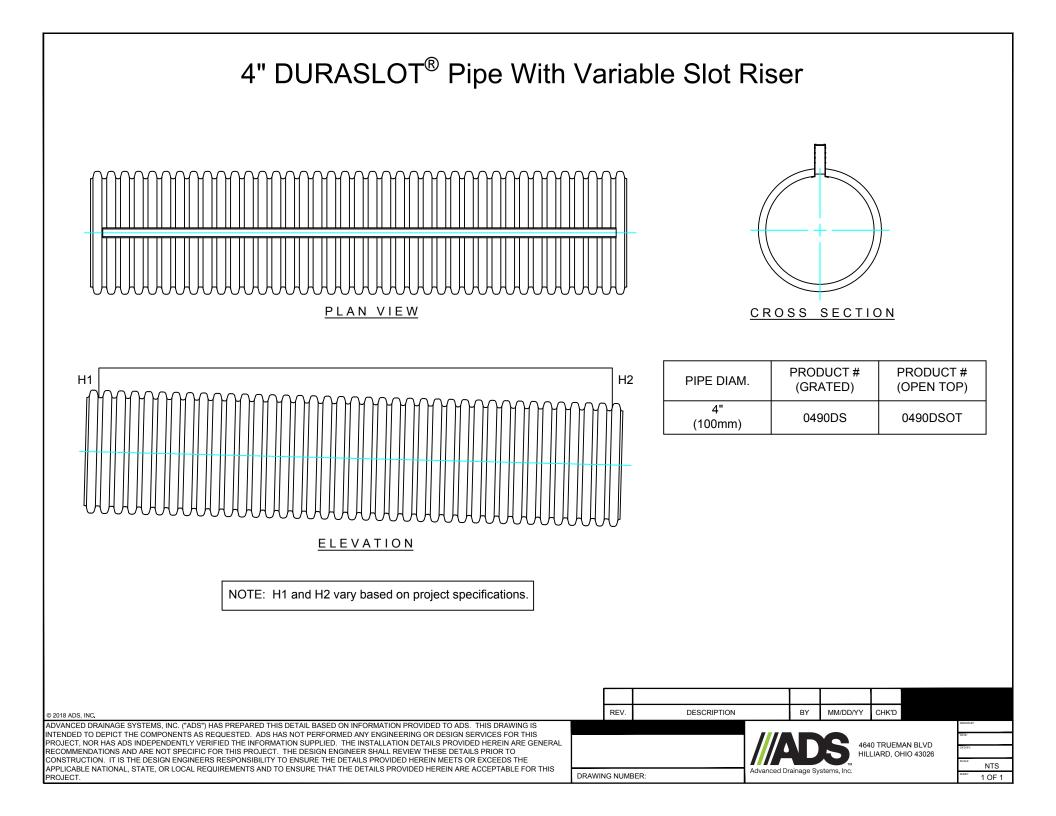
4" DURASLOT[®] Pipe Dimensions For Variable Slot Riser



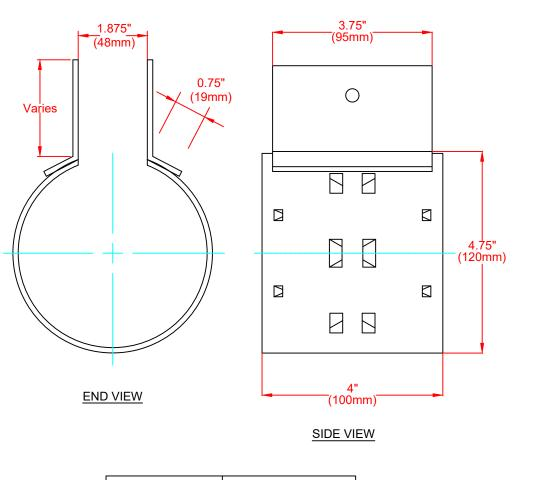
INTENDED TO DEPICT THE COMPONENTS AS REQUESTED. ADS HAS NOT PERFORMED ANY ENGINEERING OR DESIGN SERVICES FOR THIS PROJECT, NOR HAS ADS INDEPENDENTLY VERIFIED THE INFORMATION SUPPLIED. THE INSTALLATION DETAILS PROVIDED HEREIN ARE GENERAL RECOMMENDATIONS AND ARE NOT SPECIFIC FOR THIS PROJECT. THE DESIGN ENGINEER SHALL REVIEW THESE DETAILS PRIOR TO CONSTRUCTION. IT IS THE DESIGN ENGINEERS RESPONSIBILITY TO ENSURE THE DETAILS PROVIDED HEREIN MEETS OR EXCEEDS THE APPLICABLE NATIONAL, STATE, OR LOCAL REQUIREMENTS AND TO ENSURE THAT THE DETAILS PROVIDED HEREIN ARE ACCEPTABLE FOR THIS PROJECT.

© 2018 ADS, INC.

	REV.	DESCRIPTION		BY	MM/DD/YY	CHK'D			
			Drainage S		0 TRUEM LIARD, OI	N BLVD IO 43026	DRAWN BY: DATE: OKD BY: SCALE:	NTS	
DRAWIN	NG NUME	BER:						TITE	1 OF 1



4" DURASLOT[®] Coupler Band With Variable Slot Riser

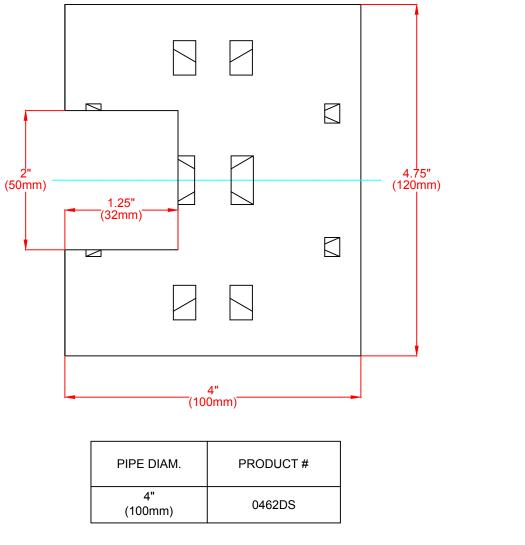


PIPE DIAM.	PRODUCT #
4" (100mm)	0491DS

	DRAWING #:		
	DRAWN BY:		
	APPROVED BY:		
	REVISIONS:		
Advanced Drainage Systems, Inc.	SCALE:	NTS	

NOTE: ALL DIMENSIONS ARE FOR REFERENCE ONLY

4" DURASLOT[®]Adapter With Variable Slot Riser

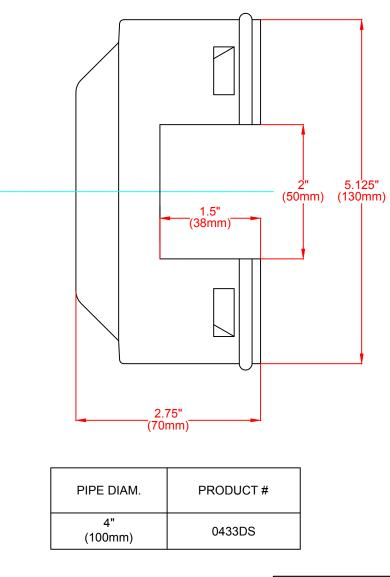


NOTE: ALL DIMENSIONS ARE FOR REFERENCE ONLY



	-	
DRAWING #:		
DRAWN BY:		
APPROVED BY:		
REVISIONS:		
SCALE:	NTS	

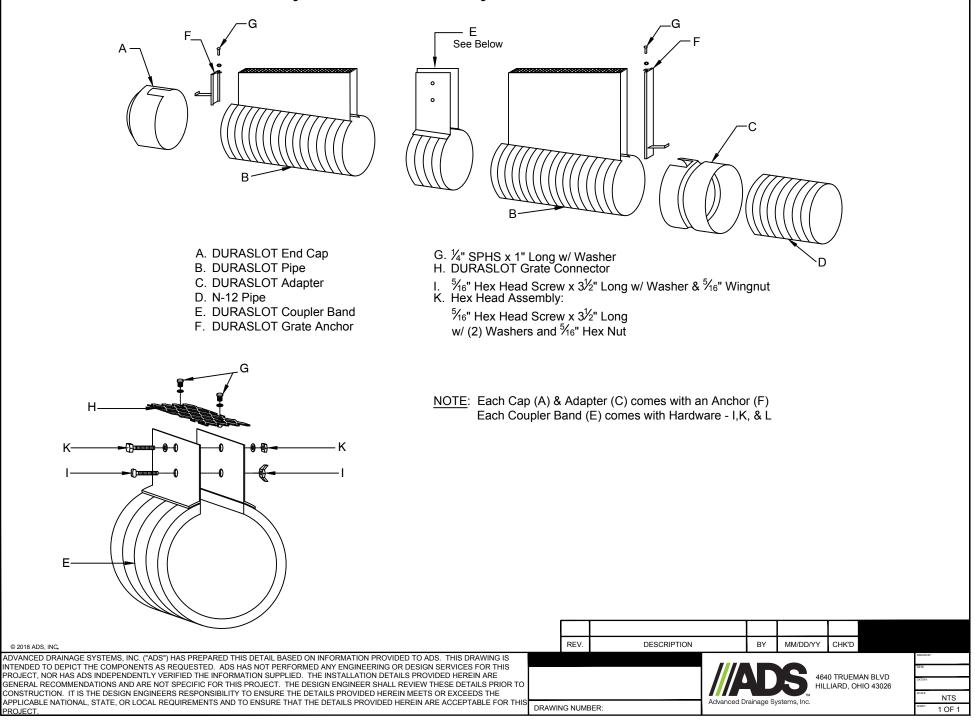
4" DURASLOT[®] End Cap With Variable Slot Riser





NOTE: ALL DIMENSIONS ARE FOR REFERENCE ONLY

4" DURASLOT[®] System Assembly With Variable Slot Riser - Grated



4" DURASLOT[®] System Assembly With Variable Slot Riser - Open Top

