# **30"-36" Duraslot® Variable Slot Riser Submittal Package**



### **Package Contents**

- 1. Product overview a. ADS standard specification
- 2. Duraslot standard drawings
  - a. Slot dimensions
  - b. Pipe configuration
  - c. Coupler band fitting
  - d. Adapter fitting
  - e. Grated assembly
  - f. Open top assembly



adspipe.com 800-821-6710

## ADS DURASLOT<sup>®</sup> PIPE SPECIFICATION

### Scope

This specification describes 4- through 36-inch (100 to 900 mm) ADS DURASLOT pipe for use in surface drain applications.

### **Pipe Requirements**

DURASLOT pipe, as manufactured and distributed by ADS, Inc., shall have a smooth interior and annular exterior corrugations with an aluminum slot grate frame mounted longitudinally along the length of the pipe to accept the grate while maintaining the original pipe diameter.

- 4- through 10-inch (100 to 250mm) pipe shall meet AASHTO M252, Type S.
- 12- through 36-inch (300 to 900 mm) pipe shall meet AASHTO M294, Type S or ASTM F2306.
- Manning's "n" value for use in design shall be 0.012.

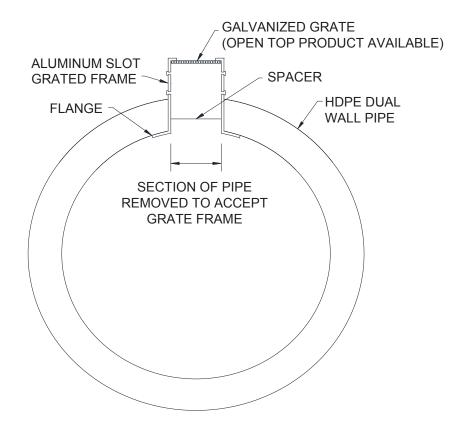
The aluminum slot grate frame shall be manufactured from 0.063" tempered commercial aluminum meeting the requirements of ASTM B209, consisting of two parallel plates separated by spacers spanning the slot on 6" centers. The grate shall be  $\frac{1}{2}$  - #13 galvanized steel. The grate shall have a diamond-shaped opening and be ADA compliant. The flange at the bottom of the aluminum slot grate frame shall be riveted to the pipe with a minimum of two rivets per linear foot.

### Fittings

DURASLOT fittings shall be modified from fittings which conform to AASHTO M252, AASHTO M294, or ASTM F2306.

#### Installation

Installation shall be in accordance with ADS recommended installation instructions. Contact your local ADS representative or visit <u>www.ads-pipe.com</u> for a copy of the latest installation guidelines.



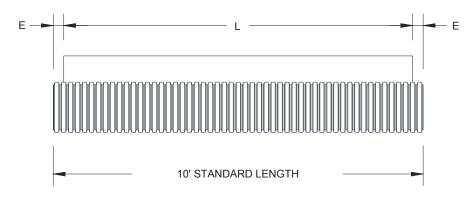
### ADS DURASLOT® STANDARD DIMENSIONS

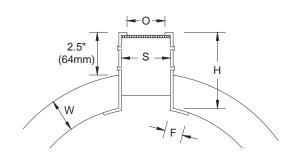
	Nomi				nal Pipe Diameter,in (mm)					
	4"(100)	6"(150)	8"(200)	10"(250)	12"(300)	15"(375)	18"(450)	24"(600)	30"(750)	36"(900)
L		118	3"				1	16"		
(Drain Grate Length)		(300	0)				(29	950)		
E		1'	,					2"		
(Pipe End Length)		(25	5)				(	50)		
Н	2.75"	3"	3"	3"	3.5"	3.75"	4"	4.75"	5"	5.25"
(2.5" slot)	(70)	(75)	(75)	(75)	(90)	(95)	(100)	(120)	(125)	(130)
Н	6.25"	6.5"	6.5"	6.5"	7"	7"	7"	7.25"	8.25"	8.25"
(6.0" slot)	(160)	(165)	(165)	(165)	(175)	(175)	(175)	(185)	(210)	(210)
W	0.34"	0.46"	0.61"	0.73"	1.15"	1.30"	1.57"	1.86"	2.55"	2.85"
(Pipe Width w/ Corrugation)	(9)	(12)	(15)	(18)	(30)	(33)	(40)	(47)	(65)	(72)
F	0.5"	0.75"	0.75"	0.75"	0.75"	0.75"	0.75"	1.0"	1.0"	1.0"
(Flange Length)	(13)	(19)	(19)	(19)	(19)	(19)	(19)	(25)	(25)	(25)
0	1.25"	1.75"	1.75"	1.75"	1.75"	1.75"	1.75"	1.75"	1.75"	1.75"
(Opening Width)	(32)	(45)	(45)	(45)	(45)	(45)	(45)	(45)	(45)	(45)
S	1.75"	2.25"	2.25"	2.25"	2.25"	2.25"	2.25"	2.25"	2.25"	2.25"
(Slot Width)	(45)	(57)	(57)	(57)	(57)	(57)	(57)	(57)	(57)	(57)

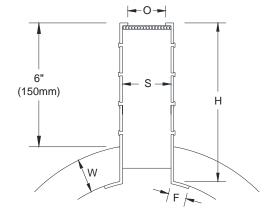
Note:

1. Variable and custom slot heights upon request. Production of variable and custom slots will require approval by engineering services and fabrication. Signed shop drawings also required from interested party.

2. Other grate material options upon request. Contact local ADS representative for availability of grate material option.



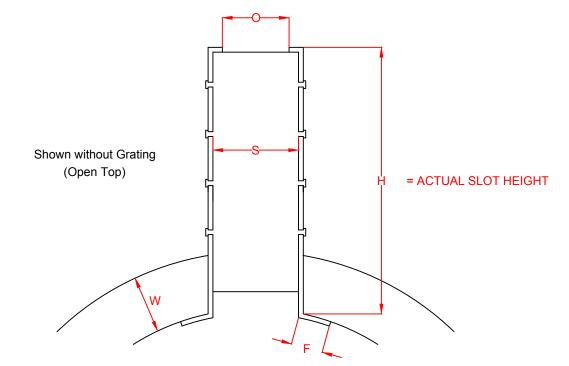




4 – 12" (100 – 300mm)

4 – 36" (100 – 900mm)

# 30"-36" DURASLOT<sup>®</sup> Pipe Dimensions For Variable Slot Riser



PIPE DIAM.	PRODUCT DESCRIPTION	Н	W	F	0	S	PRODUCT # (Grated)	PRODUCT # (Open Top)
30" (750mm)	Variable Slot Riser (150mm)	Varies	2.55" (65mm)	1" (25mm)	1.75" (45mm)	2.25" (57mm)	3090DS	3090DSOT
36" (900mm)	Variable Slot Riser (150mm)	Varies	2.85" (72mm)	1" (25mm)	1.75" (45mm)	2.25" (57mm)	3690DS	3690DSOT

NOTE: Slot Heights to conform to dimensions on project plans. H at each end of

each length of DURASLOT to be detailed on Slot Dimensions Layouts for approval

DRAWING NUMBER:

before production.

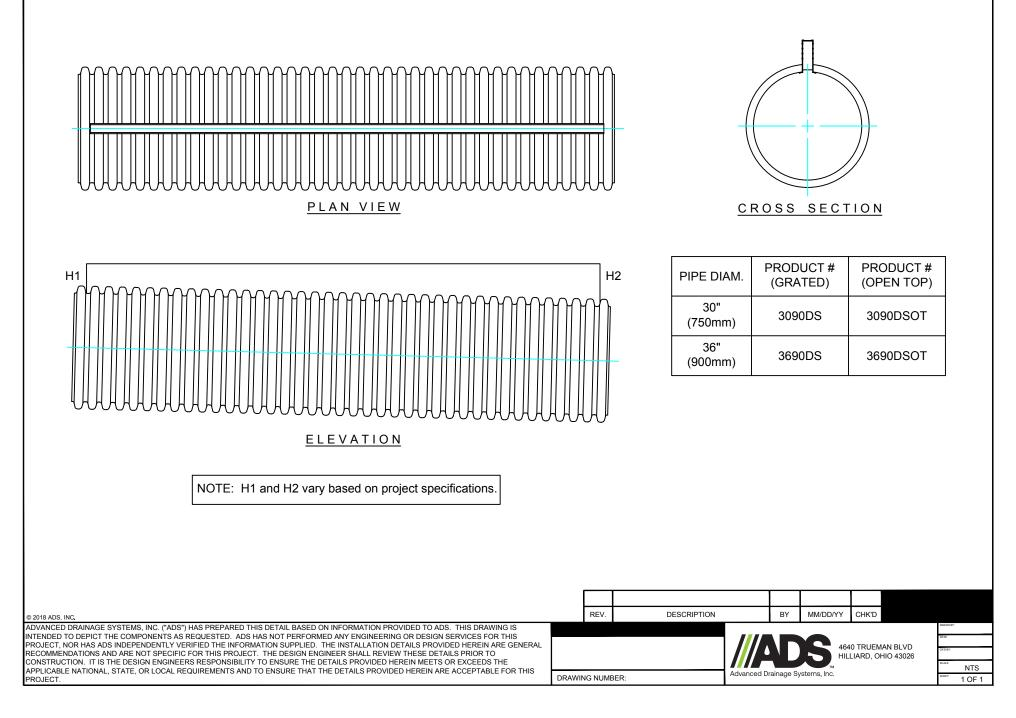
	REV.	DESCRIPTION	BY	MM/DD/YY	CHK'D	
S. THIS DRAWING IS						DRAWN BY:

ADVANCED DRAINAGE SYSTEMS, INC. ("ADS") HAS PREPARED THIS DETAIL BASED ON INFORMATION PROVIDED TO ADS. THIS DRAWING IS	
INTENDED TO DEPICT THE COMPONENTS AS REQUESTED. ADS HAS NOT PERFORMED ANY ENGINEERING OR DESIGN SERVICES FOR THIS	
PROJECT, NOR HAS ADS INDEPENDENTLY VERIFIED THE INFORMATION SUPPLIED. THE INSTALLATION DETAILS PROVIDED HEREIN ARE GENERA	۱L
RECOMMENDATIONS AND ARE NOT SPECIFIC FOR THIS PROJECT. THE DESIGN ENGINEER SHALL REVIEW THESE DETAILS PRIOR TO	
CONSTRUCTION. IT IS THE DESIGN ENGINEERS RESPONSIBILITY TO ENSURE THE DETAILS PROVIDED HEREIN MEETS OR EXCEEDS THE	
APPLICABLE NATIONAL, STATE, OR LOCAL REQUIREMENTS AND TO ENSURE THAT THE DETAILS PROVIDED HEREIN ARE ACCEPTABLE FOR THIS	
PROJECT.	

© 2018 ADS, INC.

DESCRIPTION		BY	MM/DD/YY	CHK'D					
		HILLIARD, OHIO 43026							
	Advanced D	rainage Sv	vstems, Inc.			SCALE	NTS		
		· · · · · · · · · · · · · · · · · · ·					1 OF 1		

# 30"-36" DURASLOT<sup>®</sup> Pipe With Variable Slot Riser



### NOTE: ALL DIMENSIONS ARE FOR REFERENCE ONLY

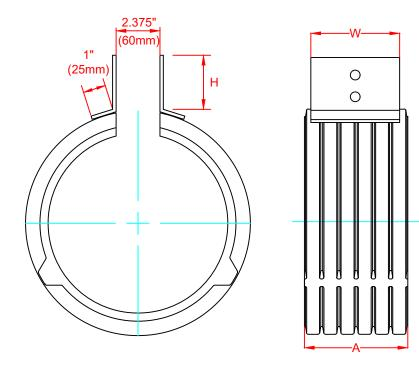


DRAWING #:		
DRAWN BY:		
APPROVED BY:		
REVISIONS:		
SCALE:	NTS	

PIPE H DIAM.		w	A	PRODUCT #
30" (750mm)	Varies	10" (254mm)	16.5" (419mm)	3091DS
36" (900mm)	Varies	10" (254mm)	20.8" (528mm)	3691DS

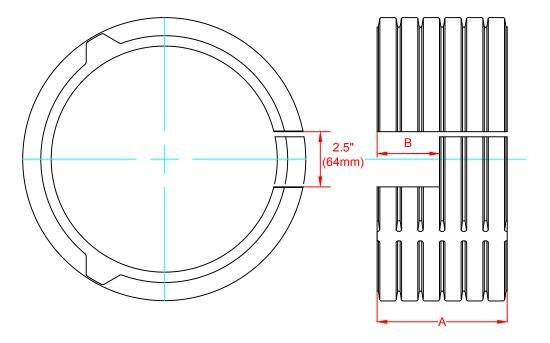


SIDE VIEW



# 30"-36" DURASLOT<sup>®</sup> Coupler Bands With Variable Slot Riser

# 30"-36" DURASLOT<sup>®</sup>Adapter With Variable Slot Riser



END VIEW

SIDE VIEW

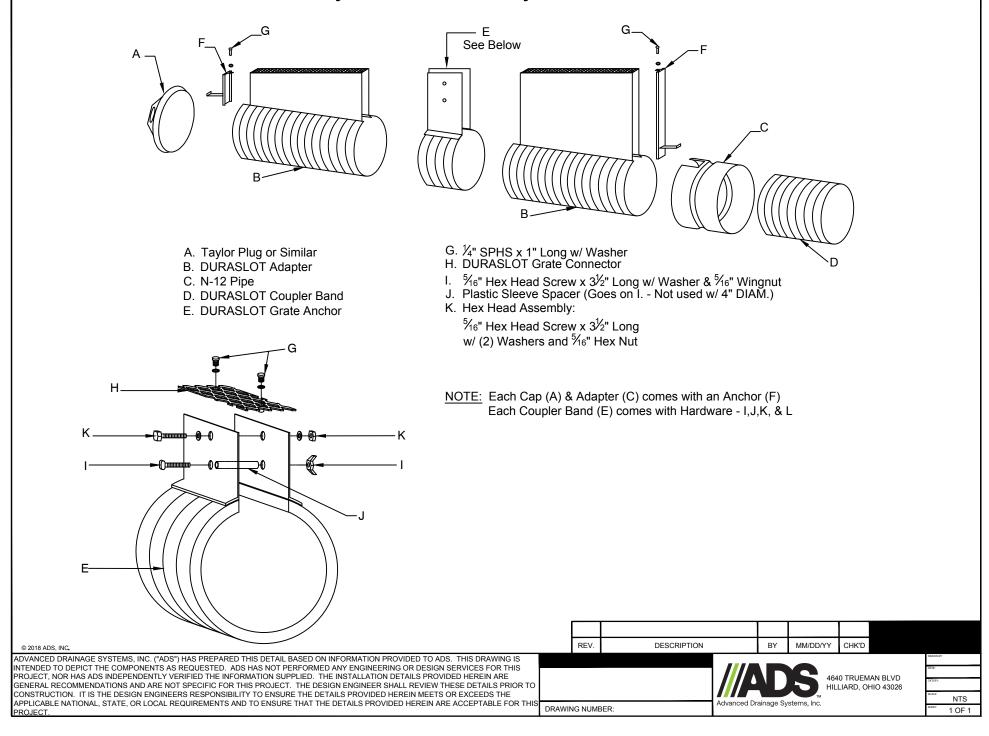
PIPE DIAM.	А	В	PRODUCT #
30"	16.5"	8"	3062 DS
(750mm)	(419mm)	(203mm)	
36"	20.8"	10"	3662 DS
(900mm)	(528mm)	(254mm)	



DRAWING #:		
DRAWN BY:		
APPROVED BY:		
REVISIONS:		
SCALE:	NTS	

NOTE: ALL FITTNGS DIMENSIONS ARE FOR REFERENCE ONLY

30"-36" DURASLOT<sup>®</sup> System Assembly With Variable Slot Riser - Grated



30"-36" DURASLOT<sup>®</sup> System Assembly With Variable Slot Riser - Open Top

